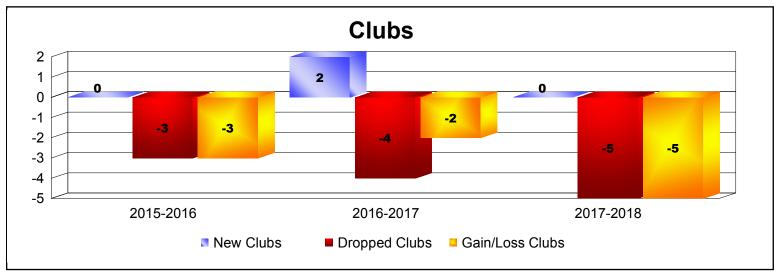
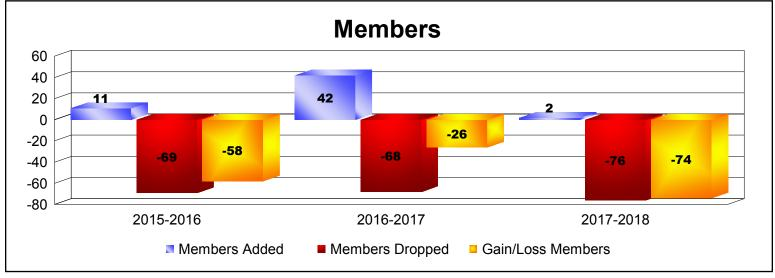
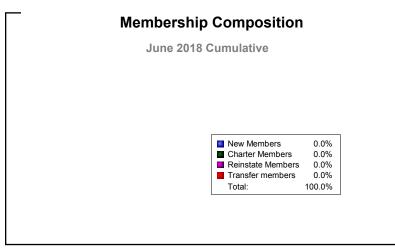
**Disbanded Districts**As of June 2018 Cumulative

Year	New Clubs	Dropped Clubs	Gain/ Loss Clubs	New Members	Charter Members	Reinstate Members	Transfer Members	Total Member Added	Total Members Dropped	Gain/ Loss Members
2015-2016	0	-3	-3	8	0	3	0	11	-69	-58
2016-2017	2	-4	-2	1	41	0	0	42	-68	-26
2017-2018	0	-5	-5	1	0	1	0	2	-76	-74
Average	1	-4	-3	3	14	1	0	18	-71	-53









MBR0065 Page 1 of 1 1/6/2020 4:31:44AM